BASIC CONCEPTS AND TAXONOMY OF DEPENDABLE AND SECURE COMPUTING

by Algirdas Avizienis, Jean-Claude Laprie, Brian Randell, and Carl Landwehr, IEEE TRANSACTIONS ON DEPENDABLE AND SECURE COMPUTING, VOL. 1, NO. 1, JANUARY-MARCH 2004

BASICS

- We have discussed the basic issues of dependable systems before.
- Now we will focus more on survivability-related issues of the aforementioned paper
- Most of the material is <u>directly taken from the</u> <u>paper</u> and (to avoid visual clutter) will not be explicitly cited!

- System
 - entity that interacts with other entities
 - includes hardware, software, humans, physical world with its natural phenomena
 - system boundary
 - **function** is what it should do, often is described by functional specification in terms of functionality and performance
 - **behavior** is what system does to implement its functions

3

• behavior is described by sequence of **states**

© A. Krings 2014

2) BASIC CONCEPTS
• Total State of a System defined by following:
• computation
• communication
• stored information
• interconnection
• physical condition

Structure of a system

- set of **components** that interact
- each component is another system
 - recursive definition
 - stops with atomic component
 - i.e., no need or not possible to further break down

© A. Krings 2014

CS448/548 Sequence 8

2) BASIC CONCEPTS

5

- Service delivered by a system
 - in its role as **provider**
 - **user** is another system receiving service from the provider
 - **service interface** is the boundary where service delivery takes place
 - user sees **external state** of provider; remaining part is **internal state**
 - user receives service at **use interface**





- · Service failure, or just failure
 - delivered service deviates from correct service
 - **transition** from correct to incorrect service

© A. Krings 2014

CS448/548 Sequence 8

2) BASIC CONCEPTS

7

- Threats to Dependability and Security
 - Service outage
 - period of delivery of incorrect service
 - Service restoration
 - transition from incorrect to correct service
 - deviation from correct service may assume different forms: service failure modes

- Failure, error, fault
 - Service is sequence of system's external states
 - Service failure means 3 at least one external state of the system that deviates from the correct service state
 - That deviation is called an **error**
 - The cause of the error is called **fault**

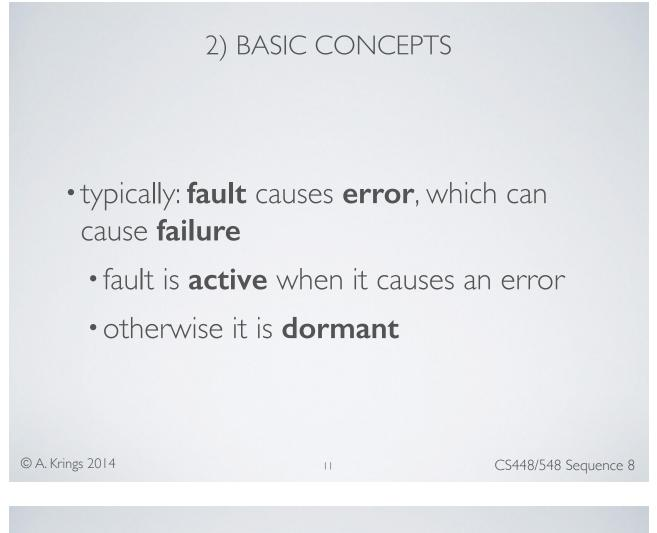
© A. Krings 2014

CS448/548 Sequence 8

2) BASIC CONCEPTS

9

- Faults
 - internal fault or external
 - vulnerability, i.e., an internal fault that enables an external fault to harm the system, is necessary for an external fault to cause an error and possibly subsequent failure



- If functional specification of a system includes a set of several functions, then
 - failure of one or more services that implement the function may leave system in

a degraded mode

- still offers subset of needed services
- e.g., slower, limited service, emergency service
- system is said to have suffered partial failure

- Dependability Security and their Attributes
 - original definition of dependability
 - "ability to deliver service that can justifiably be trusted"
 - alternate definition
 - "ability to avoid service failures that are more frequent and more severe than is acceptable"

© A. Krings 2014

CS448/548 Sequence 8

2) BASIC CONCEPTS

13

- Trust
 - dependence of system A on system B represents the extend to which system A's dependability is affected by that of system B
 - concept of dependence leads to that of trust,
 - trust = accepted dependence

- Dependability encompasses the following attributes
 - availability: readiness for correct service.
 - reliability: continuity of correct service.
 - **safety**: absence of catastrophic consequences on the user(s) and the environment.
 - **integrity**: absence of improper system alterations.
 - maintainability: ability to undergo modifications and repairs.

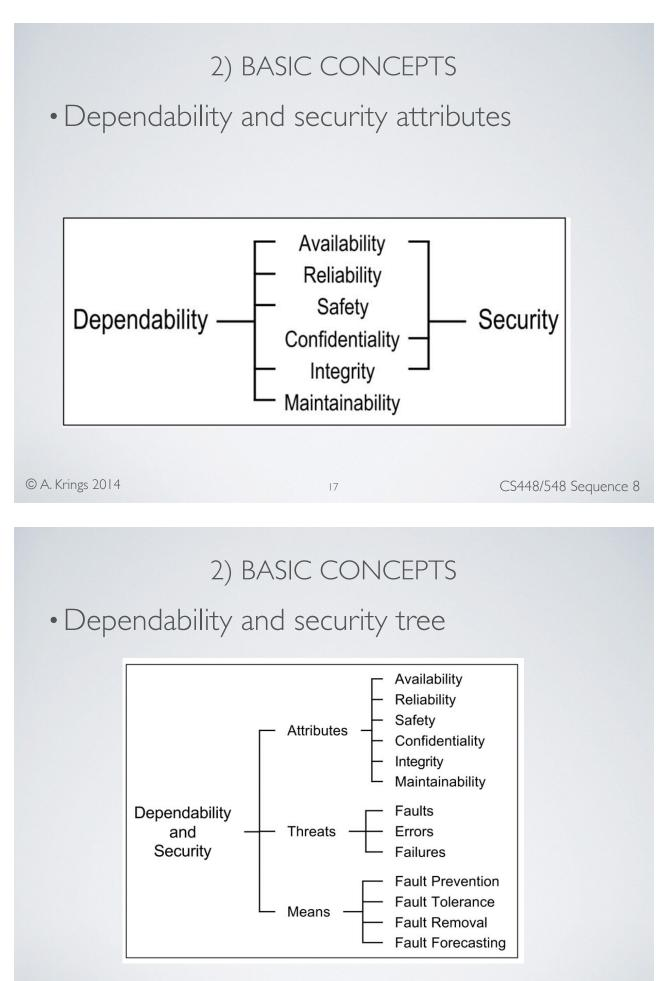
© A. Krings 2014

15

CS448/548 Sequence 8

2) BASIC CONCEPTS

- when addressing security we add
 - confidentiality, the absence of unauthorized disclosure of information
 - Security is composite of the attributes
 - confidentiality
 - integrity
 - availability



- Means to attain dependability and security:
 - Fault prevention: prevent the occurrence or introduction of faults.
 - Fault tolerance: avoid service failures in the presence of faults.
 - Fault removal: reduce the number and severity of faults.
 - Fault forecasting: estimate the present number, the future incidence, and the likely consequences of faults. 19

© A. Krings 2014

CS448/548 Sequence 8

3) THREATS TO DEPENDABILITY AND SECURITY

- 3.1: System Life Cycle: Phases and Environment
- Development phase: all activities from initial concept to green light
 - Development Environment of system consists of
 - physical world with its natural phenomena
 - human developers (+lacking competence, malicious objective)
 - development tools: software and hardware
 - production and test facilities

3) THREATS TO DEPENDABILITY AND SECURITY

• Use phase

- System is accepted for use and starts delivering services.
- Alternating periods of: Service delivery
 Service outage
 Service shutdown
- Maintenance may take place during all three periods of use phase

© A. Krings 2014

21

CS448/548 Sequence 8

USE ENVIRONMENT ELEMENTS:

- Physical world: with its natural phenomena
- Administrators (includes maintainers): have authority to manage, modify, repair and use system. Some authorized humans may lack competence of have malicious objectives

USE ENVIRONMENT ELEMENTS:

- **Users**: humans or other system that receive services
- **Providers:** humans or other systems that deliver services
- Infrastructure: entities that provide services to the system, e.g., information sources (time, GPS) communications equipment/links, power, cooling etc.

© A. Krings 2014

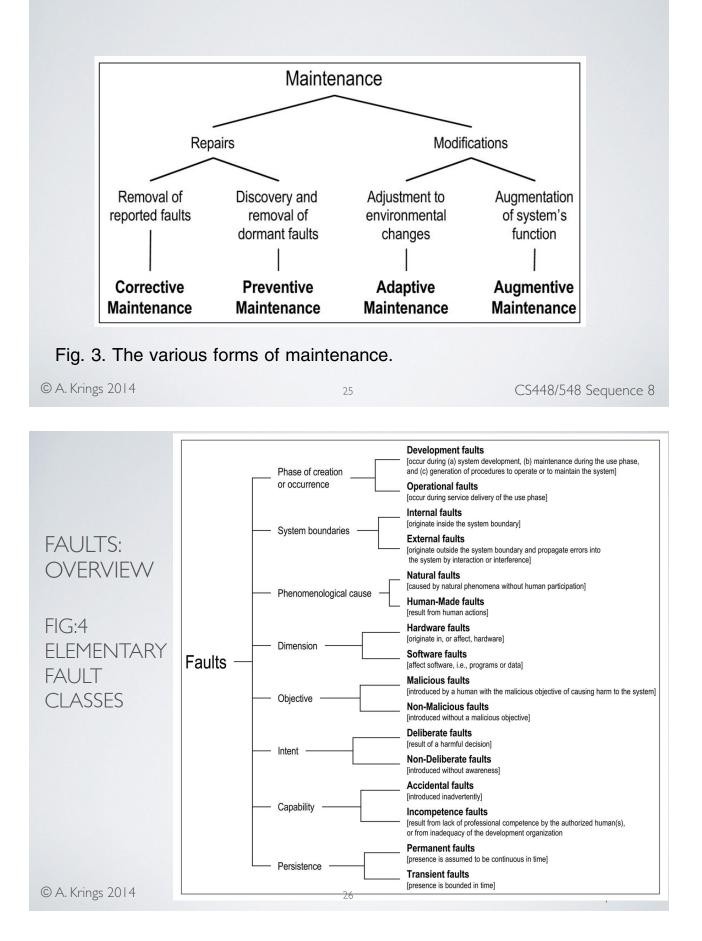
23

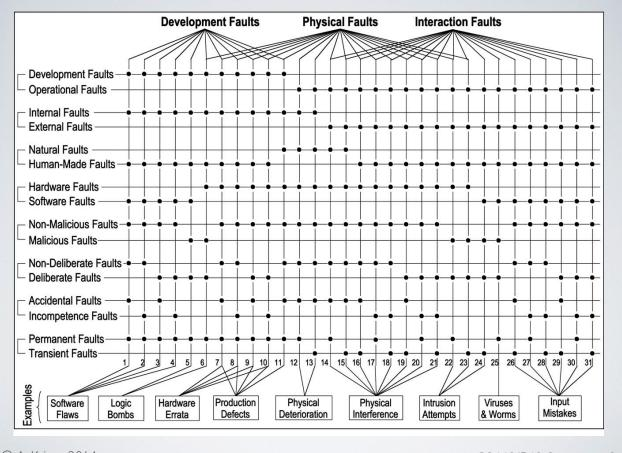
CS448/548 Sequence 8

USE ENVIRONMENT ELEMENTS:

- Intruders: malicious entities (human or other systems)
 - attempt to exceed authority they have
 - alter services
 - halt them
 - alter system's functionality or performance
 - access confidential information
 - examples: hackers, vandals, corrupt insiders, governments, malicious software

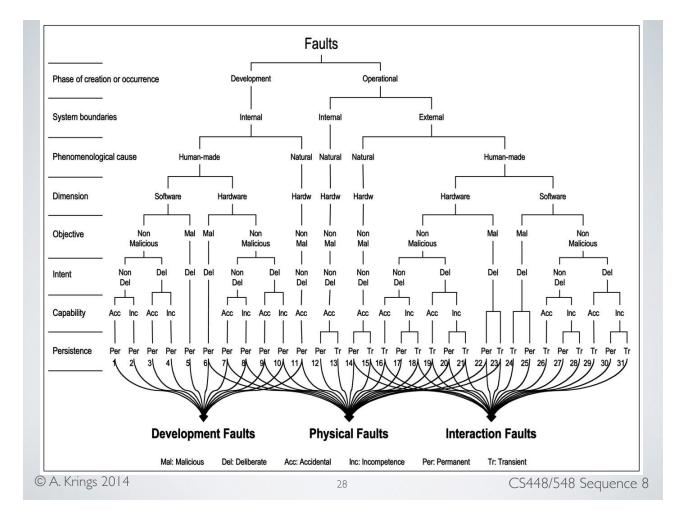
MAINTENANCE





© A. Krings 2014

27



3.2.3 ON HUMAN-MADE FAULTS

- Non-malicious faults
 - introduced without malicious objectives
 - **non-deliberate fault**: due to *mistakes*, i.e., *unintended action*, developer/operator/ maintainer is not aware
 - **deliberate fault**: due to *bad decisions*, i.e., *unintended action* that are wrong and cause faults

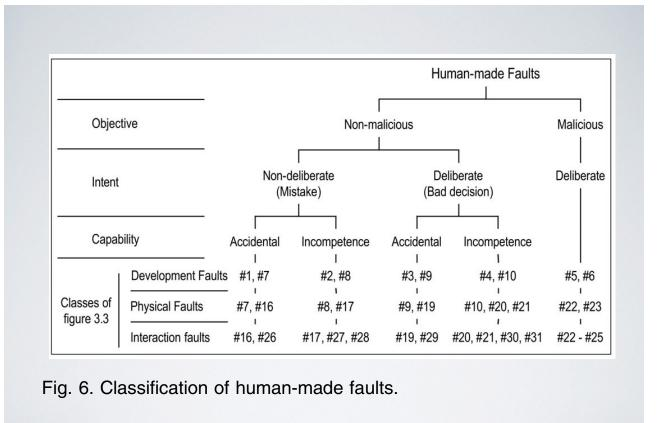
© A. Krings 2014

29

CS448/548 Sequence 8

3.2.3 ON HUMAN-MADE FAULTS

- Non-malicious faults
 - further partitioning into:
 - accidental faults
 - incompetence faults



```
© A. Krings 2014
```

31

CS448/548 Sequence 8

NON-MALICIOUS FAULTS

- Incompetence faults
 - individual, group, organization
 - e.g., Advance Automation System to replace aging USA air traffic control system

NON-MALICIOUS FAULTS

- Deployment faults
 - hardware
 - e.g., HW ''errata'' are listed in specification updates
 - may continue during lifetime of the product
 - software
 - software aging: progressively accrued error conditions cause performance degradation of failure
 - e.g., memory bloating/leaking, unterminated threads, storage space fragmentation, accumulation of round-off errors, ...

© A. Krings 2014

33

CS448/548 Sequence 8

3.2.4 ON MALICIOUS FAULTS

- Malicious human-made faults
 - typical goals:
 - disrupt or halt service => denial of service
 - access confidential information
 - improperly modify the systems

3.2.4 ON MALICIOUS FAULTS

- Malicious logic faults
 - development faults: e.g., Trojan horses, logic or timing bombs, trapdoors
 - operational faults: e.g. viruses, worms, zombies
- Intrusion attempts
 - operational external faults. May be performed by system operators/admins

35

• may use physical means to cause faults, e.g., power fluctuation, radiation, wire-tapping, heating/cooling

© A. Krings 2014

	logic bomb : <i>malicious logic</i> that remains dormant in the host system till a certain time or an event occurs, or certain conditions are met, and then deletes files, slows down or crashes the host system, etc.
Fig 7.	Trojan horse : <i>malicious logic</i> performing, or able to perform, an illegitimate action while giving the impression of being legitimate; the illegitimate action can be the disclosure or modification of information (attack against confidentiality or integrity) or a <i>logic bomb</i> ;
Malicious	trapdoor : <i>malicious logic</i> that provides a means of circumventing access control mechanisms;
logic faults	virus : <i>malicious logic</i> that replicates itself and joins another program when it is executed, thereby turning into a <i>Trojan horse</i> ; a virus can carry a <i>logic bomb</i> ;
Taults	worm : <i>malicious logic</i> that replicates itself and propagates without the users being aware of it; a worm can also carry a <i>logic bomb</i> ;
© A. Krings 2014	zombie : <i>malicious logic</i> that can be triggered by an attacker in order to mount a coordinated attack. $\frac{36}{36}$

3.2.5 ON INTERACTION FAULTS

- Occur in use phase
 - elements of the use environment interaction with the system
 - all external
 - human-made
- Examples
 - configuration faults, reconfiguration faults

© A. Krings 2014

37

CS448/548 Sequence 8

3.3 FAILURES

- Service failure
 - def.: event that occurs when the delivered service deviates from correct service
 - *service failure modes*: different ways in which deviation is manifested
 - *content failure*: content of info delivered deviates from implementing the system function
 - *timing failure:* time of arrival (early or late) or duration of info delivered at service interface deviates from implementing the system function.

3.3 FAILURES

- Service failure cont.
 - both information and timing are incorrect:
 - halt failure: external state becomes constant
 - silent failure: no service is delivered at interface
 - erratic failure: service is delivered (not halted) but is erratic, e.g. babbling

39

© A. Krings 2014

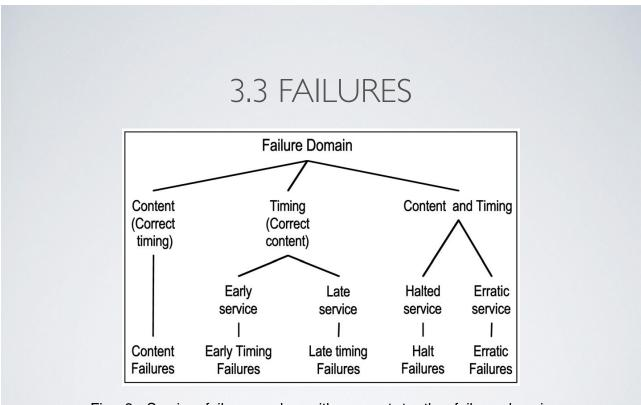


Fig. 8. Service failure modes with respect to the failure domain viewpoint.

3.3 FAILURES

- Consistency
 - consistent failures: incorrect service is perceived identically by all system users
 - inconsistent failures: some of all users perceive differently incorrect service.
 Byzantine failures

0		
SERVIC	CE FAILURE I	MODES
	Domain	Content failures Early timing failures Late timing failures Halt failures Erratic failures
Failures -	— Detectability —	Signaled failures Unsignaled failures
	- Consistency	Consistent failures Inconsistent failures
	Consequences	Minor failures • Catastrophic failures
Fig. 9. Service fail	ure modes.	

© A. Krings 2014

3.3.2 DEVELOPMENT FAILURES

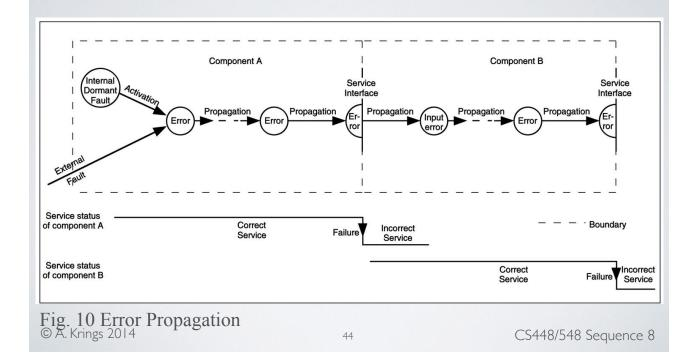
- Budget failure
 - "broke" before system passes acceptance testing
- Schedule failure
 - schedule slips to a point in the future where the system would be technologically obsolete or functionally inadequate for user's needs

© A. Krings 2014

43

CS448/548 Sequence 8

3.5 FAULTS, ERRORS AND FAILURES



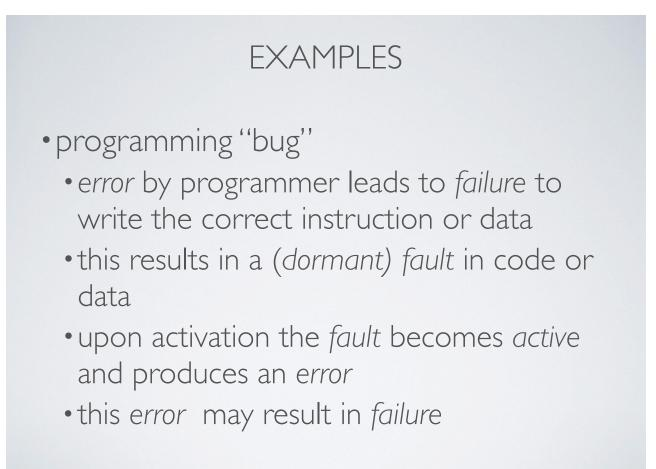
EXAMPLES

- traditional hardware fault tolerance view
 - physical fault (may be dormant), e.g., stuck-at

45

- produces error
- may result in failure

© A. Krings 2014



EXAMPLES

- Specification related
 - error by a specifier leads to failure to describe a function
 - this results in a *fault* in a written specification, e.g., incomplete description of a function.
 - this incomplete function may deliver service different from expected service
 - user perceives this as error resulting in failure

© A. Krings 2014

47

CS448/548 Sequence 8

EXAMPLES

- Inappropriate human-system interaction
 - inappropriate human-system interaction performed by operator during operation of system
 - results in external *fault* (from system's viewpoint)
 - resulting altered processed data is an error...

EXAMPLES

- Reasoning
 - error in reasoning leads to a maintenance or operating manual writer's *failure* to write correct directives

 results in a *fault* in the manual (faulty directives) that will remain *dormant* as long as the directives are not acted upon...

© A. Krings 2014

EXAMPLES

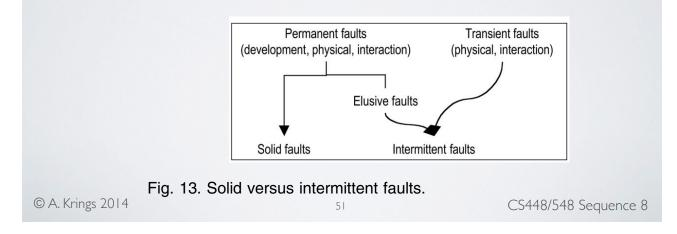
49

- Combined action of several faults
 - consider trap-door (by-pass access control)
 - this is a development fault
 - remains *dormant* until exploited
 - intruder login is deliberate interaction fault
 - intruder may create an error -> service affected -> failure

© A. Krings 2014

HARD AND SOFT FAULTS

- Hard (or solid) faults
 - fault activation is reproducible
- Soft (or elusive) faults
 - not systematically reproducible



4. DEPENDABILITY AND SECURITY

From definition point of view

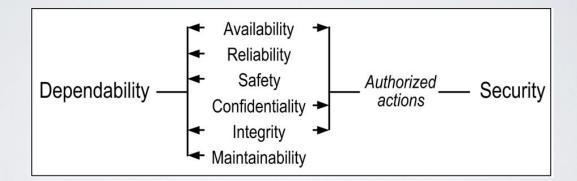


Fig. 14. Relationship between dependability and security.

4. DEPENDENCE AND TRUST

- Dependence
 - The dependence of system A on system B represents the extent to which System A's dependability is (or would be) affected by that of System B.
 - a component *a* depends upon a component *b* if the correctness of *b*'s service delivery is necessary for the correctness of *a*'s service delivery.
- Trust
 - Trust is accepted dependence.

© A. Krings 2014

53

CS448/548 Sequence 8

4. DEPENDENCE AND TRUST

- Levels of dependence
 - from total dependence to complete independence
- Accepted dependence
 - judgement that level of dependence is acceptable
 - judgement possibly explicit, e.g., contract between ''parties''
 - judgement may be unwilling, e.g., there is no other option!
 - the extent to which A fails to provide means of tolerating B's failures is a measure of A's (perhaps unthinking or unwilling) trust in B.

© A. Krings 2014

4.3 ATTRIBUTES OF DEP. & SEC.

- Availability, integrity, maintainability, reliability, safety, confidentiality...
 - Don't think binary, absolute, or deterministic
 - Do think relative and probabilistic

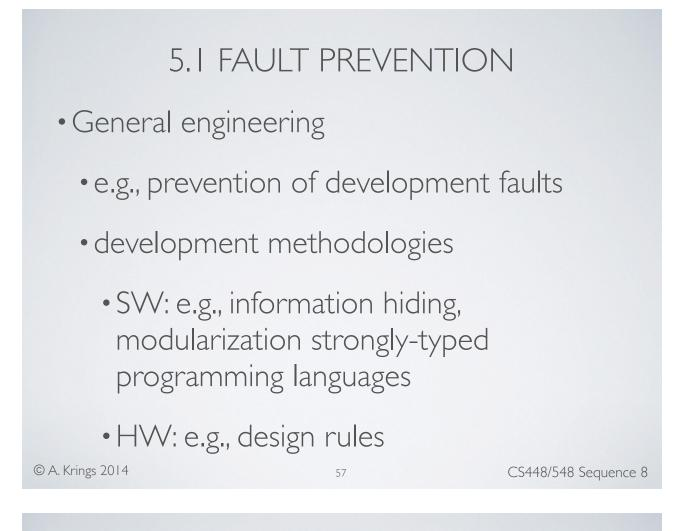
© A. Krings 2014

55

CS448/548 Sequence 8

Fig. 15. Dependability, high confidence, survivability, and trustworthiness.

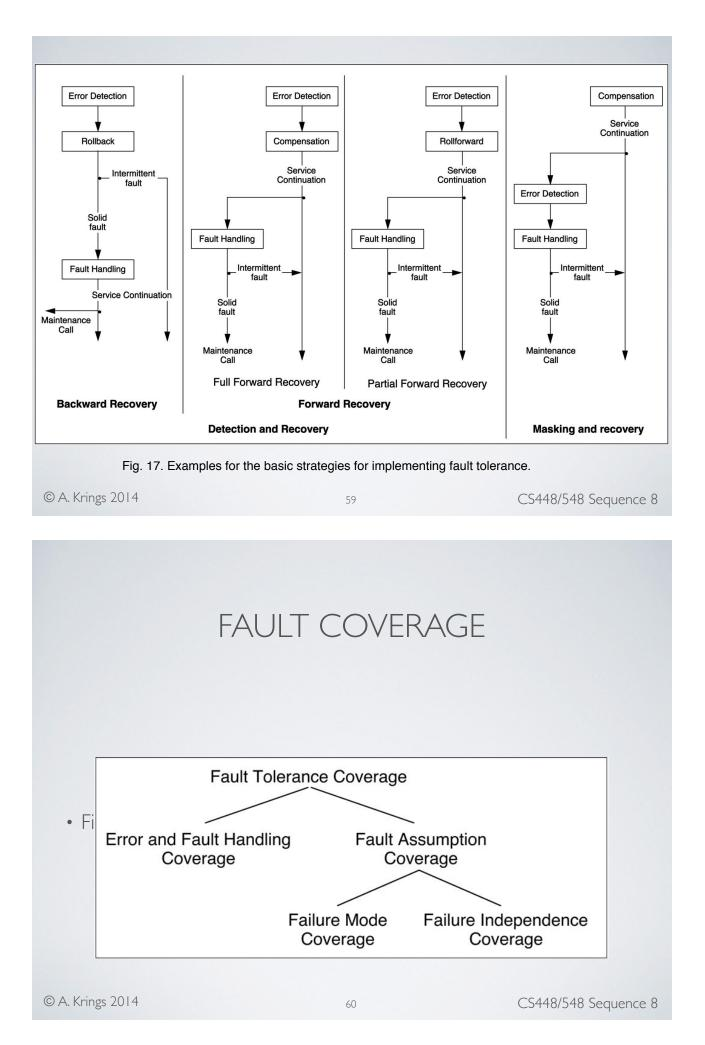
Concept	Dependability	High Confidence	Survivability	Trustworthiness
Goal	 ability to deliver service that can justifiably be trusted ability of a system to avoid service failures that are more frequent or more severe than is acceptable 	consequences of the system behavior are well understood and predictable	capability of a system to fulfill its mission in a timely manner	assurance that a system will perform as expected
Threats present	 development faults (e.g., software flaws, hardware errata, malicious logic) physical faults (e.g., production defects, physical deterioration) interaction faults (e.g., physical interference, input mistakes, attacks, including viruses, worms, intrusions) 	 internal and external threats naturally occurring hazards and malicious attacks from a sophisticated and well-funded adversary 	 attacks (e.g., intrusions, probes, denials of service) failures (internally generated events due to, e.g., software design errors, hardware degradation, human errors, corrupted data) accidents (externally generated events such as natural disasters) 	 hostile attacks (from hackers or insiders) environmental disruptions (accidental disruptions, either man- made or natural) human and operator errors (e.g., software flaws, mistakes by human operators)
Reference	This paper	"Information Technology Frontiers for a New Millennium (Blue Book 2000)" [48]	"Survivable network systems" [16]	"Trust in cyberspace" [62]



5.1 FAULT TOLERANCE

• Concepts

- Diagnosis
- Rollback recovery
- Forward recovery
- Fault masking
- How are these concepts related?



5.3 FAULT REMOVAL

- During Development
 - Verification
 - the process of checking whether the system adheres to given properties, termed the verification conditions
 - Diagnosis
 - diagnosing the fault(s) that prevented the verification conditions from being fulfilled
 - Correction
 - after correction repeat verification: nonregression verification

© A. Krings 2014

61

CS448/548 Sequence 8

5.3 FAULT REMOVAL

- Static Verification
 - Verification without actual execution
 - On System:
 - use static analysis
 - theorem proving
 - On Model of system behavior
 - model checking: state transition model
 - e.g., Petri net, state automata

SIDE NOTE

- •What is the relationship between Specification and what has been implemented?
 - discussion on mapping in two directions

© A. Krings 2014

63

CS448/548 Sequence 8

VERIFICATION APPROACHES

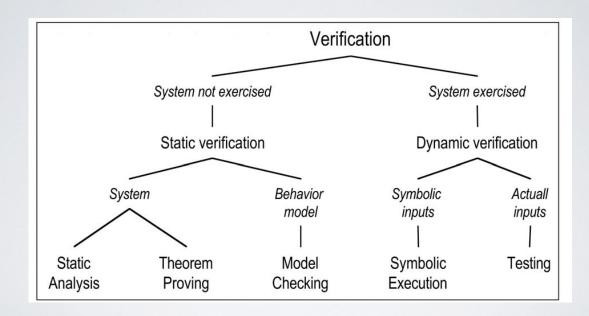


Fig. 19. Verification approaches.

5.4 FAULT FORECASTING

- Predictive approach
 - qualitative evaluation, aims to identify, classify, and rank the failure modes, or the event combinations (component failures or environ- mental conditions) that would lead to system failures;
 - quantitative (or probabilistic) evaluation, aims to evaluate in terms of probabilities the extent to which some of the attributes are satisfied; those attributes are then viewed as measures.

65

© A. Krings 2014

